

Roof Terrace Guide



We make outstanding terraces through creative, versatile systems.

Behind our intuitive system, there's an innovative team.

Our team of technical consultants, project managers, product designers and construction professionals, all backed up by an invaluable support team work together to give you a complete service.



Contents

11.

Fire-Safe Terrace System

Reducing risk with effective solutions to current fire regulations.

18.

Environmental

The benefits of roof terraces and how they can have a positive impact on the air we breathe.

62.

Wind Uplift

Many are aware of the safety precautions necessary on roof terraces, but few speak from experience. Read more on how this was the driving force to overcome this problem, whilst remaining non-combustible.

66.

Step Three

A high-quality, modular, bolt-together system with endless options for creating unique planters on roof terraces.

26.

Step One

Building the Base; An infinitely adjustable secure support structure system designed to reduce risk, construction time, life cycle costs, and carbon embodiment.

44.

Step Two

Flooring; Numerous colours, styles and finishes for durable and effective flooring designed to be installed on the raised access terrace support structure system.

90.

Technical Data

An invaluable bank of information to make design and specification fast and simple.

Inspiration

104.

See how our terrace systems enhance outdoor spaces.




Our Story

Raaft[®] has been creating amazing outdoor spaces since 2008. We don't just want to improve how things are done, we want to solve new challenges by turning a problem on its head and exploring new and interesting ways to fix it. We continue to move forward and stay at the forefront of innovation.

The sustainable upgrading of urban environments has always been one of our top priorities. We continually research, develop and improve our products to deliver environmentally sustainable spaces.









Our Vision

Raaft[®] terrace systems will be the first choice for commercial terrace fit-out globally.





Our Mission

Making outstanding terraces through creative, versatile systems.



We enable design creativity, and reduce risk, through providing a complete, customisable roof terrace fit-out system, engineered to work together, and last for a lifetime. Kensington Building, London

The Raaft® Terrace System is Tested to Broof(t4)

Fire-safe Terrace System

When does a terrace need to be fire-rated?

The Grenfell Tower fire of 2017 revealed serious deficiencies in fire safety regulations relating to external construction materials, particularly cladding. Amended regulations introduced the following year, applied to all buildings with residential or institutional accommodation, 18 metres or more above ground level. Further amendments mean the regulations now apply to roof terraces at a height of 11 metres or more.

According to the regulations, all materials used on the exterior of the building must comply with Euroclass A1 fire rating – non-combustible materials that make no contribution to the fire. To attain this rating, the materials must demonstrate under testing that they do not produce smoke or burning droplets when exposed to fire. Subsequent changes in 2019 placed external fire performance under the European classification system BS EN 13501-5, CEN-TS 1187 (t4). To comply with this standard, products are exposed to thermal attack with burning brands, wind and radiant heat to gauge external fire spread and penetration by fire.

To achieve BROOF(t4) classification, materials must show no fire penetration within 60 minutes. It must also show no flame spread of more than 0.38 metres across the surface, and burn for less than 5 minutes after the test flame is withdrawn from the sample.

While Raaft[®] terrace systems provide solutions that fully comply with these regulations, architects should always seek advice from fire engineers assigned to the project to ensure compliance.

The materials considered as reaction for fire Classes A provided in Decision 94/611/EC without the need for testing include:

- Natural stone
- Porcelain (including pressed and extruded products, glazed or unglazed)
- Aluminium and aluminium alloys
- Iron, steel, stainless steel with an inorganic surface coating (e.g. zinc)
- Powder-coating compounds used on aluminium and steel contain no volatile organic compounds
 (VOCs) so they still fall within Class A2.



Designing Roof Terraces

Design considerations and common challenges.

WIND UPLIFT

When air passes across a horizontal surface it creates a pocket of negative air pressure. If this is lower than the air pressure below the surface, a force may be generated that is capable of lifting the surface; similar to how aircraft wings function.

Flat roofs are often fitted with an inverted insulation or warm roof layer which can be subjected to wind uplift. To prevent this, the layer should be weighted down at a rate of 80kg per square metre using ballast, sand bags or heavy pavers.

Wind uplift can also create challenges where decking or tiles are laid on a supporting framework, particularly if the location is exposed to wind currents such as on high-rise buildings. This can be partly mitigated by using heavier decking products, but these limit the choice of products available and increase the bearing weight on the roof structure.

Raaft[®] porcelain decking and tile products feature a groove cut unobtrusively into the edge of the product. When used in combination with Raaft[®]'s patented aluminium joist with stainless steel anti-uplift clips, this provides sufficient resistance to the levels of wind uplift commonly experienced in the UK.

Refer to page 62



WATERPROOFING AND DRAINAGE

When installing landscaping products on a roof terrace or podium, it is important that the integrity of the structure's waterproofing is not compromised by drill-through fixings, and that water from precipitation and irrigation is allowed to drain freely.

The Raaft[®] system is designed to make terraces appear fully integrated within the building's construction without fixings. All components, from the decking and tiles to the support panels beneath planters and raised planter areas, are designed to allow efficient drainage across the entire terrace. By using our patented Venice clip, water will be able to escape effectively to create efficient drainage.

SLOPE CORRECTION

We offer the slope corrector which addresses the challenges posed by uneven terrain. These devices are strategically placed to correct and stabalize slopes. By redistributing and managing water flow, slope correctors help prevent erosion,soil movement, and drainage issues. Whether applied in landscaping projects projects, or residential areas, slope correctors play a crucial role in maintaining the integrity of slopes, ensuring long-term stability, and promoting effective water management for a safer and more sustainable environment.


WEIGHT LOADING

Some landscaping products, particularly large planters with soil at full saturation level, can exert large downward forces. To mitigate localised weight loading, the Raaft® system spreads the weight of landscaping products across a framework of load-bearing joists and support pedestals. With data provided by your project's assigned structural engineer, we can help you calculate safe weight loading and distribution across your terrace.

SERVICE ACCESS

Following installation of a terrace system, access to the space below will still be required for servicing and maintaining rooftop mechanical and electrical equipment and supply systems, checking and repairing insulation and waterproofing layers and cleaning out drainage gullies.

The Raaft[®] system has been designed so that all components - even heavy planters – can be easily removed to enable full access to all areas under the terrace for servicing, maintenance and cleaning.



The Value of Roof Terraces

As the demand for housing continues to rise across the UK and available land is becoming scarcer and more expensive, developers are choosing to build higher rather than wider. But this also brings new challenges as architects strive to create healthy, attractive residential environments where every square metre needs to be accounted for. One feature that many high-rise buildings commonly share is flat roof spaces. Once neglected, these areas are now enjoying popularity for their potential as roof gardens and terraces. In May 2016 the magazine Horticulture Week reported that green roof spaces in London doubled in the previous three years. So, what are the factors driving this expansion?

ADDED VALUE

Developers want to maximise the return on their investment and to do that they must boost the value of the property. In 2015, estate agent Marsh & Parsons suggested that a roof garden could add as much as 12% to the value of a property in London, rising even to 25% in Chelsea – excellent return from a space once ignored and neglected.

RESIDENT ACQUISITION AND RETENTION

In a competitive, active housing market, developers and landlords must stay ahead of the curve if they are to win and keep residents. Once considered a luxury affordable only to the wealthy, roof gardens are now becoming a common feature on the checklist of apartment-living buyers and tenants.

RESIDENT BENEFITS

Access to a private or communal outdoor space within the bounds of the property enhances residents' lifestyle experience through a feeling of connection with nature and separateness from the bustle, crowding and lack of privacy of the urban environment.

ENVIRONMENT


A roof garden can contribute so much positively towards improving the environment in urban areas, providing ecological habitats and wildlife corridors, better air quality and rainwater harvesting.

SOCIAL BENEFITS

Access to outdoor green spaces is a key factor in improving and maintaining mental and physical well-being for everyone living or working in high density urban areas, but it is easy to neglect this important time if every visit to the nearest green space involves a long walk and preparation. Having these amenities on the doorstep – or rooftop – means they can be enjoyed for brief periods throughout the day to maximise their therapeutic value.

ECONOMIC BENEFITS

This adaptable outdoor area enhances a property's visual appeal and practicality. An intelligently designed roof terrace can enhance energy efficiency, offering insulation and lowering heating and cooling expenses, thereby strengthening the economic benefits tied to this feature.



Economic Impact


Adding a roof terrace will generally add value to commercial or residential developments, both in terms of property value and tenant retention.

Designed to be retrofitted to an existing or new building, the Raaft[®] modular roof terrace system is quick and easy to install without disturbing or damaging the building's fabric or requiring structural alterations. It is also a very sturdy system that promises a long, low-maintenance product lifetime thanks to its extruded aluminium support frame and durable composite and porcelain decking and tile options.

Raaft[®] terrace systems are designed and manufactured to give many years of hard-wearing, low-maintenance commercial and residential use that will repay the initial investment time and again.



Social Impact



For office workers and residents of apartment buildings without gardens, a roof terrace can provide a relaxing outdoor space to enjoy living plants, fresh air and natural sunlight. With proper planning, it can combine secluded areas where privacy is preferred with communal space for socialising.

A roof terrace incorporated into a commercial building can provide an area where employees can enjoy work breaks, lunchtimes and socialising with colleagues or clients in a pleasant environment, away from the desk but still on the premises. The advantages are clear – where there's a better work environment, productivity increases and lost workdays are fewer.

Residential developments can incorporate roof terraces as communal or private areas used for outdoor recreation, entertaining and socialising. Raaft[®] terrace systems have been used in a wide variety of commercial and residential development projects, creating outdoor areas for relaxation and socialising that complement their surroundings.

The Raaft[®] Commitment to Environmental Sustainability

Installing roof terraces with planters can have a positive impact on the environment

- Plants absorb and store carbon, helping to reduce air pollution.
- Planted roof terraces can help to regulate the temperature of buildings and reduce the amount of energy used for heating and air conditioning.
- Plants and planted areas also absorb rainfall and release it more slowly than hard surfaces, reducing the risk of flooding.
- They can restore biodiversity, habitats for pollinators and create wildlife corridors to heavily developed urban areas.
- They can even be used to grow edible plants, reducing the carbon footprint of the weekly food supply.

The Raaft[®] terrace system is also designed and manufactured with the environment in mind, using recyclable extruded aluminium for the support frame and a choice of low-maintenance composite and porcelain decking materials and tiles.

Architectural design and construction are both innovating and returning to traditional products and methods that place a lighter burden on the planet's natural resources, reduce carbon footprint and ensure long-term sustainability. As we strive to become a global market leader, we recognise our responsibility to provide roof terrace and podium systems that support these goals and to contribute towards a better environment for the future of our communities.

All Raaft[®] products are developed and manufactured with the environment at their heart, using materials chosen for their:

- Durability to reduce the frequency of replacement due to damage or wear and tear
- **Renewability** to decrease the use of finite natural resources
- Proximity to reduce carbon footprint before, during and after manufacture
- **Recyclability** to ensure a high percentage can be reprocessed at the end of the products' lifespan

We are committed to achieving net-zero carbon emissions across all our commercial operations, and we donate a percentage of our profits to support tree-planting programs as our contribution towards reforestation, improving air quality, and increasing carbon dioxide absorption.

The Urban Greening Factor

What is the Urban Greening Factor?

London's Urban Greening Factor (UGF) ensures future development in the capital that includes green landscaping of sufficient quantity and quality to contribute to its vision of a Green Infrastructure (GI) – a "network of green spaces... planned, designed and managed to deliver a range of benefits". These include:


- healthy living
- flood mitigation
- improved air and water quality
- urban cooling
- enhanced biodiversity and ecological resilience

Based on similar schemes implemented elsewhere in the UK and internationally, the UGF aims to ensure green cover is incorporated into all built environment development design and planning from the outset.

How do roof terraces contribute to the Urban Greening Factor?

The Urban Greening Factor delivers offset greening (mandatory under the Biodiversity Net gain policy) at the place of development where there might be insufficient ground-level footprint for traditional green spaces such as parks and gardens.





The Complete Terrace System

Our flexible terrace system comprises of recyclable products that are engineered to work together so you can build what's right for your space. From a Class A fire rated sturdy base to the perfect decking and tile combination and finishing with fabulous planters brimming with natural beauty.


Our team of experts will guide you through every step in creating the perfect terrace space in your next project.













One stop shop

Screwless system









Built in a Simple 3 Step Process



Step 1

Building a good base

A good quality support structure is key to creating a sturdy, safe terraced area. As roofs are rarely flat or level, our Raaft® system is the perfect solution.



Step 2

Choosing your surface

Our surfaces include Terrafina Composite Decking, Atria® Porcelain Tiles, and Farrino® Porcelain Decking and are available in many styles, colours, effects and finishes.



Step 3

Adding dimension


A terrace can easily be transformed into a garden with layers of interest and a feeling of permanence by adding planters.

Step 1

Building a Good Base.

A good quality support structure is key to creating a sturdy, safe terraced area. As roofs are rarely flat or level, our Raaft® system is the perfect solution.





Support Structure

Adjustable Pedestals Floor Structure Panels Aluminium Joists

Versijack Adjustable Pedestal


Our range of height adjustable decking and paving pedestals are easy to use and engineered for high performance. While they have been designed to complement the Farrino®, Terrafina and Atria® external flooring systems, they also work with other types of decking and paving. The Adjustable Pedestals are height and slope-adjustable making them suitable for almost any environment.

Suitable For

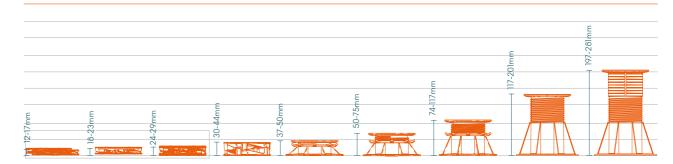
- Use with paving or decking.
- Excellent load bearing capability.

Benefits

- Easy to install, and lightweight.
- Supports Green Building certification.
- Made from recycled plastics.
- Progressive height increments.
- Top and/or bottom slope correctors.
- Easily removed and reused.
- Gradient adjustable.



Plastic pedestals height variations



Preventa® Fire-Rated Pedestal

Preventa® Raaft® Fire-rated Adjustable Pedestals are simple to install and will provide the ideal support for the Raaft® Fire-rated Terrace System, Class A Fire-Rated modular terrace system. These height-adjustable metal pedestals are designed for supporting Raaft[®] aluminium Joists in the external terrace support structure system. Engineered to support pavers and decking, reducing material, construction, and lifestyle costs.

Fire-rated pedestals are made from zinc-coated steel and are available in a range of nine adjustable heights. The flat base diameter ensures an even load distribution. Each pedestal height is easily adjustable to suit the substrate conditions. An integral locking ring provides ultimate stability. The pedestals are non-combustible and corrosion-resistant.

Suitable For

- Use with the entire Raaft[®] Fire-Rated Terrace System for the ultimate non-combustible fully modular terrace.
- Use with paving or decking.
- Excellent load bearing capability.

Benefits

- Class A Fire-rated.
- Made from fire and corrosionresistant zinc-coated steel.
- Easy to install.
- Flat base diameter ensure an even load distribution.
- Available in a range of progressive height increment.
- Easily removed and reuse.



The Raaft[®] Terrace System is Tested to Broof(t4)



Available in a Range of Progressive Height Increments



12kN

1.36

345011

Accessories

WEIGHT

CAPACITY CARBON

EMBODIMEN[®]

CODE

PRODUCT	CODE
Joist to pedestal connector	342010
50mm extender	342013
100mm extender	342014
Preventa® 4-Way 4mm Tile to Pedestal Spacer Tab. External Finish.	342015
150x150mm EPDM compression pad	342012

12kN

1.09

345001

12kN

1.18

345002



12kN

1.33

345010

12kN

1.22

345003





Metal tile spacer

12kN

1.36

345013



12kN

1.55

345014



12kN

1.55

345015

EPDM compression pad

Joist to pedestal connector

Extender

12kN

1.55

345012

Support Structures

Preventa[®] Aluminium Joist

The Raaft® Terrace System is Tested to Broof(t4)



30mm joist



50mm joist

Raaft[®] Preventa[®] Aluminium Joists provide a platform for decking, paving, and other surfaces. Our Joists feature an innovative rail design which greatly increases the speed of installation.

This rail reduces the need for pedestals which greatly increases the speed of installation. All joists are available in a cost-effective external finish.

Suitable For

- Raaft[®] Terrace System.
- Decking Products.
- Natural / Porcelain Tile Products.
- Steel Planter Systems.
- Floor Structure Panels.
- Artificial Grass.

PRODUCT INFORMATION

HEIGHT	DESCRIPTION	LENGTH	FINISH	SKU
30 mm	mm Preventa® aluminium joist		2.4 m Black powder coated 301	
50 mm	Preventa® aluminium joist for wood screws	2.4 m	Mill	303013
	Preventa® aluminium joist	2.4 m	Black powder coated	301010

30 year guarantee

See our terms and conditions for more information.

Benefits

- Simple to install.
- Supports Green Building Certification.
- Reduces need for ground levelling or steps.
- Reduces quantity of pedestals.
- Lightweight.

1

2

Aluminium Support Joist

To suit Timber Decking

Rigid aluminium joist for use as a support structure for the Raaft® range of terrace products, including Floor Structure Panels, Composite Decking and Atria® Porcelain Tiles.

Available in Brown powder coat (RAL 8028) or Milled aluminium finish (silver).




Benefits

- Simple to install.
- Supports Green Building Certification.
- Reduces need for ground levelling or steps.
- Lightweight.

PRODUCT INFORMATION

HEIGHT	DESCRIPTION	LENGTH	FINISH	SKU
50 mm	Aluminium support joist to suit timber decking	2.4 m	Black powder coated	303010

Bracing Strut





The Raaft® Terrace System is Tested to Broof(t4)

PRODUCT INFORMATION

BRACING STRUT HEIGHT	CENTRES	SKU
	600 mm	304065
_	500 mm	304066
30 mm	450 mm	304067
_	400 mm	304068
	300 mm	304069
	600 mm	304060
	500 mm	304061
50 mm	450 mm	304062
	400 mm	304063
	300 mm	304064

Support Structures

The benefits to using Bracing Struts are:



Structa Floor Panel

30mm Par

Available in *28mm and 48mm, high-performance surface support tray system that provides a sturdy and permeable platform for laying surfaces and installing planters off the ground, eliminating the need for a solid construction such as concrete.

* to be installed on 30mm or 50mm Joist

Suitable For

- Steel Planter Systems.
- Artificial Grass.
- Resin Bound Products.
- Rubber safety surfacing as another finish (i.e. for running tracks etc.).




A support structure is installed on top of a concrete base. Artificial turf is placed onto the Floor Structure Panels which are easily connected to the side of the Joists. A simple installiation requiring minimal bolts and screws.

THE REAL PROPERTY AND A DECEMBER OF A DECEMB

Support Structures

Slope Corrector For Roof Terraces



Support Structures

Support Structures

The Raaft® Terrace System is Tested to Broof(t4)

Aluminium joists are used ontop of adjustable pedestals to support the equal weight of porcelain tiles or decking, floor structure panels and planter systems. To the right you can see bracing struts between the joists which support the weight load and ensure even spacing between each joist.

Below you are able to see the typical structure and placement of the support structure and flooring.







Step 2

Choosing Your External Flooring.

Our external flooring include Terrafina Composite Decking, Atria® Porcelain Tiles, Farrino® Porcelain Decking and Aluminium Decking and are available in many styles, colours, effects and finishes.



Atria[®] Porcelain Tiles

High performance, practical, and functional porcelain stoneware – concentrated in a tile that's just 20mm thick.

Atria[®] 20mm porcelain tiles are the perfect match on terrace and balcony projects thanks to the characteristics of the material and their thickness. Hard-wearing, frost-proof, and non-slip, the 20mm porcelain slabs are easy to fit and clean, do not change their appearance, whatever the weather, and are resistant to mildew, moss, and verdigris treatments.



Anti-slip. For outdoor and wet environments.



Easy to clean and proof. Resistant to salt, moulds, acids, alkalis.



Resistant to stresses and abrasion. 500 kg/cm² of mechanical pressing and firing at 1250°C.



Fast and easy to install.



Suitable for raised accessed floors.



Resistant to frost and sudden thermal changes.



Unchanged by UV light and weather agents.






Atria[®] **Porcelain Tiles**

Technical Specification



Tile Size Range:

More tile sizes available upon request.



If you are looking for a specific size, please reach out to one of our technical team.

Surfaces



Lucca Pearl 600x600mm, 600x1200mm



Lucca Beige 600x600mm, 600x1200mm



Lucca Grey 600x600mm, 600x1200mm



Lucca Ivory 600x600mm, 600x1200mm



Modica Fawn 600x600mm





600x1200mm





Roma Copper 600x600mm



Modica Ferro 600x600mm



Modena Smoke 600x1200mm



Modica Pewter 600x600mm

Roma Earth

600x600mm



Modica Silver 600x600mm



Roma Lead 600x600mm, 600x900mm, 300x1200mm



Roma Natural 600x600mm, 600x900mm, 300x1200mm

600x1200mm

PLEASE NOTE: Tile collections are subject to change at short notice. Please call us before specifying or looking to purchase products. Visit raaft.co for our full range.



Asti Carbon 600x600mm, 600x1200mm



Asti Taupe 600x600mm, 600x1200mm



Asti Talc 600x600mm, 600x1200mm



Asti Mushroom 600x600mm, 600x1200mm




Asti Smoke 600x600mm, 600x1200mm



Florence Silver 600x600mm



Florence Millstone 600x600mm



Florence Graphite 600x600mm



Novara Cameo 600x900mm



Novara Ember 600x900mm



Novara Ashen 600x900mm



Novara Slate 600x900mm



Taranto Charcoal 600x1200mm



Taranto Hessian 600x1200mm



Taranto Steel 600x1200mm

PLEASE NOTE: Tile collections are subject to change at short notice. Please call us before specifying or looking to purchase products. Visit raaft.co for our full range.

Surfaces



Padua Thunder 600x600mm



Venice Anthracite 600x600mm



Venice Beige 600x600mm




Venice Grey 600x600mm



Venice Mocha 600x600mm





Pavia Cloud 600x600mm



Pavia Ochre 600x600mm



Pavia Urban 600x600mm



Pavia Shadow 600x600mm



PLEASE NOTE: Tile collections are subject to change at short notice. Please call us before specifying or looking to purchase products. Visit raaft.co for our full range.

Farrino[®] Porcelain Tiles

High performance, practical, and functional porcelain decking – concentrated in a board that's just 20mm thick.

Meet Farrino[®]. The solution to fire and wind problems whilst boasting a high-end and elegant finishing touch. The Farrino[®] decking is a high-performance porcelain decking surface for your terrace or balcony. A highly resistant and long-lasting product which passes the BroofT4 British fire rating and incorporates a wind tie-down system.



Anti-slip. For outdoor and wet environments.



Easy to clean and proof. Resistant to salt, moulds, acids, alkalis.



Resistant to stresses and abrasion. 500 kg/cm² of mechanical pressing and firing at 1250°C.



Fast and easy to install.



Suitable for raised accessed floors.




Resistant to frost and sudden thermal changes.




Unchanged by UV light and weather agents.





Farrino[®] Porcelain Tiles

Technical Specification



Tile Size Range:

1600mm x 300mm

1200mm x 400mm

1200mm x 300mm

1200mm x 200mm

If you are looking for a specific size, please reach out to one of our technical team.

Surfaces



Parma Cocoa 1200x200mm



Parma Flax 1200x200mm



Parma Mogno 1200x200mm



Parma Oak 1200x200mm



Parma Pearl 1200x200mm



Milano Box 1200x300mm



Parma Smoke 1200x200mm



Como Brown 1200x300mm



Como Honey 1200x300mm



Milano Age 1200x300mm



Monza Beige 1600x300mm, 1200x400mm



Monza Sand 1600x300mm, 1200x400mm



Monza Nut 1600x300mm, 1200x400mm



Monza Grey 1600x300mm, 1200x400mm

PLEASE NOTE: Tile collections are subject to change at short notice. Please call us before specifying or looking to purchase products. Visit raaft.co for our full range.

Terrafina Composite Decking

How it works

Terrafina products are easy to install and use Raaft®'s 'click and clamp' system which halves the installation time compared to hardwood decking. They are also simple to clean and require little or no maintenance. That means a smooth development process and happy client.

Extensive research and refinement of Raaft®'s external flooring products has resulted in stable and durable composite decking which is non-slip, crack and splinter-free and resistant to weathering and temperature.



Hugely popular with developers and architects alike, this solid composite decking delivers a high-quality, low maintenance finish with an elegant, contemporary style that opens up the opportunities for imagining public and private sector spaces.

Benefits

- Non-slip surface when wet or dry.
- Low maintenance.
- Stable and durable material.
- Excellent colour fastness and resistance to abrasion.
- Crack and splinter-free.
- High resistance to weathering and temperature.
- High resistance to wood destructive fungi and insect attack.
- Simple and easy to clean.

Terrafina offers stylish contemporary composite decking with easy installation and low maintenance. Raaft[®] Terrafina decking range offers woodpolymer, non-slip composite systems for terraces of all sizes. Hugely popular with developers and landscape architects, the decking delivers a highquality finish and elegant style that opens up the opportunities for public and private spaces.

Our low maintenance decking boards only use timber from certified sustainable sources and are 100% recyclable.



Terrafina Composite Decking

Technical Specification

Plain and Yacht Decking


Board width:	146mm + 4mm joint	Max span	
Height:	21 mm	between supports:	500mm
Weight:	3.8 kg/lm	Max loading between board:	2720 Newtons
Length:	4, 5, & 6 m	between board:	2/20 Newtons

N.B. Using our 500mm Bracing Strut will make installation quick and simple!

Plain Finish



Length	Finish	Grey Brown	Red Brown	Pebble Grey	Graphite	Sand	Coffee Brown
4.0 m	Plain	501015	501018	501017	501016	501019	501014
4.5 m	Plain	201021	501024	201023	501022	501025	501020
5.0 m	Plain	501027	501030	501029	501028	501031	501026
5.5 m	Plain	501033	501036	501035	501034	501037	501032
6.0 m	Plain	501038	501041	501040	501039	501042	501043



Yacht Finish



Length	Finish	Grey Brown	Red Brown	Pebble Grey
4.0 m	Yacht	501111	501113	501112
5.0 m	Yacht	501114	501116	501115
6.0 m	Yacht	501117	501119	501118





Aluminium Decking

Technical Specification

Board

19mm edges and 20mm middle 1.5mm Height Thickness Weight/Length: 1.54kg/m 140mm Width: Length: 4 m Slip Rating: R11 Brown Beige Grey Sand Almond

Step 2

End Cap

Starter Rail

Height:	
Width:	
Lenath:	

Height:

Width:

Length:

20mm Thickness 21mm 4 m

Weight/Length:

1.5mm 0.21kg/m

1.5mm

0.21kg/m

20mm Thickness

Weight/Length:

10mm - 17mm 4 m

Solve Wind Uplift Challenges with Atria® Porcelain Tiles

Products that claim to be resistant to wind uplift must meet **BS EN 1991-1-4: 2005 +** + A1:2010 Eurocode 1 regulations, so we put our tiles and clips to the test.

Following the **principles** of **BS 14437:2004**, the tests were conducted by independent testers BRE Group on both types of clip, fixing 600 x 600 mm, 20 mm thick Atria® + Porcelain Tiles, with two clips per tile attaching them to the Raaft® Aluminium Joists. Tests were also carried out on the Pedestal Joist Connectors. Testing applied an **uplift pressure** of **4536N/m**² and as the products were tested to destruction, no partial safety factors were used.

The results were as follows:

- Using **stainless steel clips**, the characteristic wind uplift resistance per clip was **738.1N**.
- Using nylon clips, the characteristic wind uplift resistance per clip was 51.6N.
- By also fixing the tile with Formoa 017FE hybrid polymer adhesive the indicative wind uplift
- resistance per clip was **2943N**.
- The pedestal joist connector returned a wind uplift resistance of 71.0N.

For more info on these test results please contact technical@raaft.co

N.B. It is the responsibility of the client, architect or contractor to obtain a wind load assessment if intending to use any surfaces that are not fastened together or to the support structure

What is wind uplift?

When air currents pass over a flat surface they create pockets of low air pressure, and because the air pressure underneath the surface is higher, the surface is pushed upwards towards the lower pressure area. This is the principle behind aircraft wings.

On a roof deck, where the deck surface is loose-laid into a supporting frame, this can result in the surface lifting from the frame and becoming unstable or damaged. In more extreme conditions, the surface components can cause damage to surrounding structures and even injury to persons.

How Raaft® are improving wind uplift resistance

Uplift resistant porcelain tiles

Our porcelain tile products are all characterised by design flair and premium quality porcelain manufacturing. Porcelain is a highly durable anti-slip surface resistant to scratching, staining and frost damage.


Atria[®] + wind-uplift tiles is an innovation based on our popular Atria[®] Porcelain Tiles, available in a fine selection of highly authentic wood, stone, concrete, and terrazzo effect finishes and a range of sizes to create uniform or random patterns.

Anti-uplift clips

Atria® tiles feature a groove in the edge of the porcelain. Used in combination with our Raaft® Terrace System, our design-protected stainless steel or Nylon 12 RP anti-uplift clips fit unobtrusively into this groove and will prevent uplift at typical UK wind speeds.

Solve Water Drainage

Venice Clip




The genesis of our product stemmed from valuable feedback received from a domestic building grappling with water pooling issues on their porcelain tiles. After meticulous contemplation and design efforts spanning several months, the solution was crafted.

The predicament of water pooling takes on greater significance with the introduction of new materials to the UK market. Despite tiles boasting ratings of R11 or higher, the accumulation of water transforms into ice during winter, prompting the exclusion of porcelain from specifications on roof terraces nationwide.

Enter our innovative product, poised to address this challenge effectively. Raaft® now offers a solution enabling water drainage from tiles within a precise 1-hour timeframe, aligning seamlessly with NHBC 9.1.15 guidelines. According to these standards, standing water post-rain should neither exceed 5mm in depth nor cover an area surpassing 1m².

We prioritize subtlety, employing transparent materials, potentially matching Raaft's specified tiles. The retro-fit design facilitates swift and straightforward integration, rescuing existing projects plagued by water pooling on porcelain tiles. Moreover, this versatile product accommodates installations without wind uplift concerns.

During installation, especially in wind uplift scenarios, our design incorporates a clip securely inserted into the groove. This not only ensures a snug fit but also acts as a protective 'buffer' between tiles, facilitating removal and reinstallation without compromising structural integrity.





Step 3

Adding Dimension using planters and integrated seating.

A terrace can easily be transformed into a garden with layers of interest and a feeling of permanence by adding planters.



Steel Planter Systems

Planterline Straight Planters



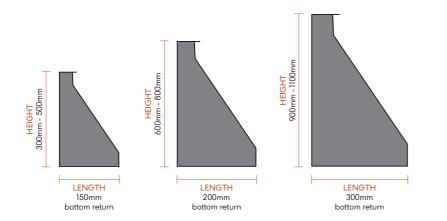
Benefits

- Strong and robust.
- Folded top-edge.
- Standard design.
- Available in Corten steel, PPC Green Steel, Galvanised T-wash, and Powder-coated.
- Quick lead times.
- Faster install.

Planterline Planters are premium quality steel planter panels available in straight and curved standard sizes suited to a wide range of designs, available in CorTen, PPC Green Steel, Galvanised T-Wash, Magner and Powder-coated to any RAL colour. The panel systems are pre-formed to straight standard sizes required for your project and are easy to handle and install on site. The panels have a unique folded design that ensures a strong retaining structure, but also keeps weight to a minimum making this an ideal choice for roof terrace applications.

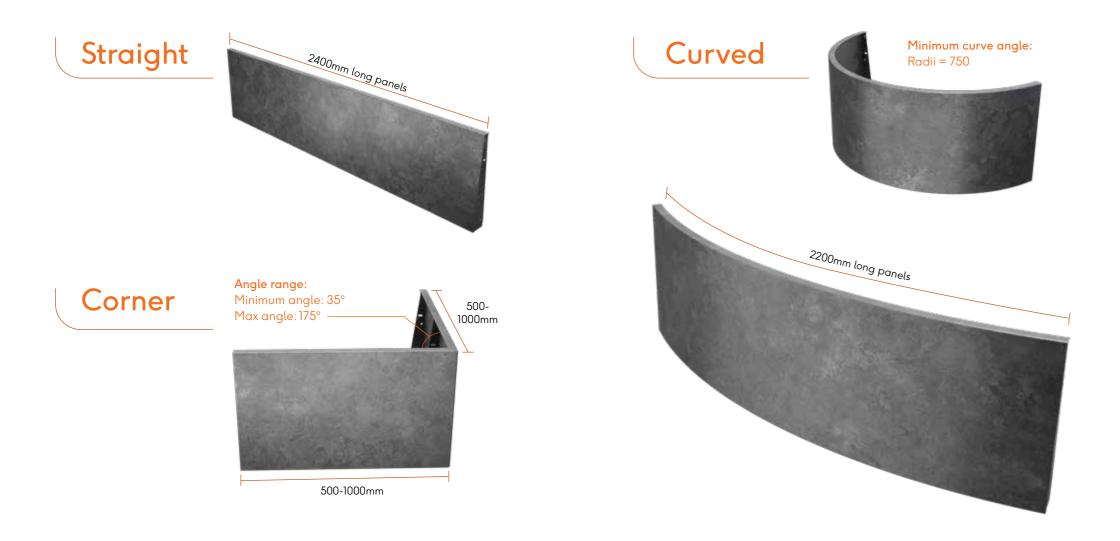
Raaft[®] Timber Benches can easily be incorporated into Planterline Planter systems which add highly desirable relaxation areas. Can be used on the system, or directly on the roof, to increase soil volume.

Planterline Straight and Curved height range





Planterline Panels



Design - Create - Inspire

THUR

Steel Planter Systems

Planterline Prism Planters

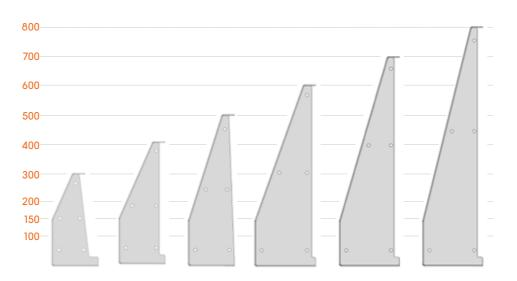



Benefits

- Strong and robust.
- Folded top-edge.
- Standard design.
- Available in Corten steel, PPC Green Steel, Galvanised T-wash, and Powder-coated.

Planterline Prisms are premium quality steel planter panels available in a wide range of designs, available in CorTen, PPC Green Steel, Galvanised T-Wash, and Powder-coated to any RAL colour. The panel systems are pre-formed to standard sizes required for your project and are easy to handle and install on site. The panels have a unique folded design that ensures a strong retaining structure, but also keeps weight to a minimum making this an ideal choice for roof terrace applications.

Planterline Prism height range






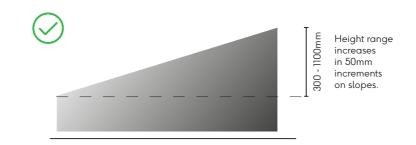
Planterline on Slopes

There are certain limitations with steel planter panels. Get in touch with our team to find out more.

Sloped bottom edge

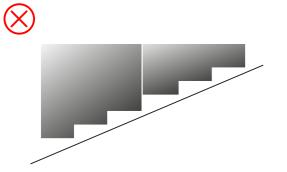


We're unable to do planterline panels with a sloped bottom edge.

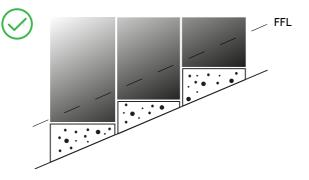


We can create planter panels with a sloped top edge. The shortest and highest height need to be in increments of 50mm.

Stepped concrete foundation



We're unable to do planterline panels with stepped bottom edge.



We can create level planters on a slope by stepping the concrete foundation and then changing the height of each planter panel to suit

Ambit integrated seating

Our benches have been created to compliment the Planterline Planter Systems. Designs include Top Mounted and Cantilever versions completed with hardwood of either Iroko or European Oak to achieve a fantastic end result in any environment, requring minimal if no maintenance at all.



Cantilever

Top Mounted



Wood	Country of Origin	Hard or soft wood	Maintenance	Treatment	Product quality
Iroko	Africa	Tropical hardwood			
European Oak	France, Germany, Croatia, and many more countries	Hardwood	Deletively register and		
European Redwood	France, Germany, Croatia, and many more countries	Softwood	Relatively maintenance free but will need attention to cracks	No treatment is advised to reduce maintenance	Premium
Sapele	Africa	Hardwood	and splitting		
Bamboo	Asia, Africa, South America and North Amera	Hardened Grass			

Accessories

Enhance your project with our integrated accessories




Lighting

Add lights to your planter for a standout look at night. This not only boosts visibility in the dark but also gives your planter a captivating and unique appearance, making it a striking element in any setting.

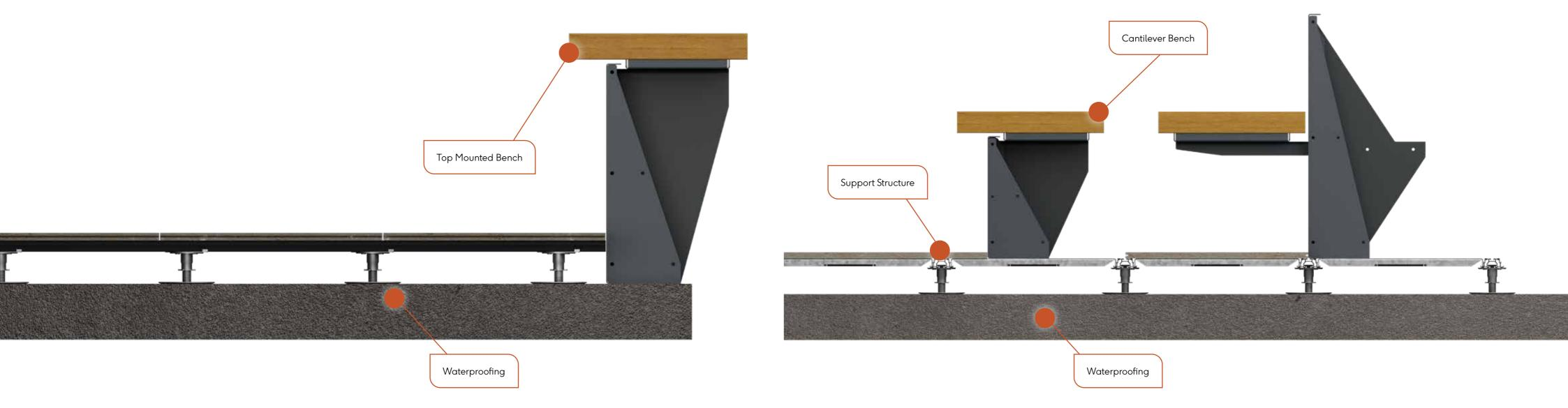


Cabinet door

Integrate a cabinet door into your planter design for easy access to diverse weatherproof storage, including power sockets and lighting boxes. The design opportunities for the cabinet doors are extensive, offering both functionality and aesthetic appeal.



Benches on Waterproofing



Benches on Support Structure



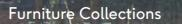
Furniture

Contemporary furniture ranges provide stylish, yet practical finishing touches

A terrace can easily be transformed into a garden with layers of interest and a feeling of permanence by adding planters.



The Raaft Terrace System is Tested to Broof(t4)

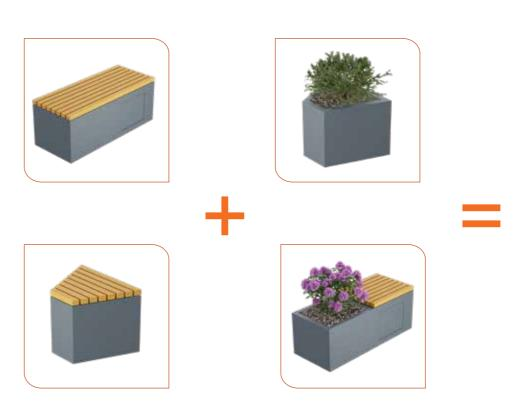


Furniture Collections


Flow Four components. Unlimited possibilities.

Stylish and contemporary, yet robust, modular units designed to work together to offer the design flexibility for you to create multiple configurations. Four different units, including benching, planters and storage. The Flow range simply fixes directly into the Raaft support system.





The modularity and the simplicity of fixing of the Flow range offers the designer many variations on roof terrace lay-outs and configurations. Some typical options are shown on these pages. We can offer design advice and guidance on best practice at any stage in your project.



Furniture Collections

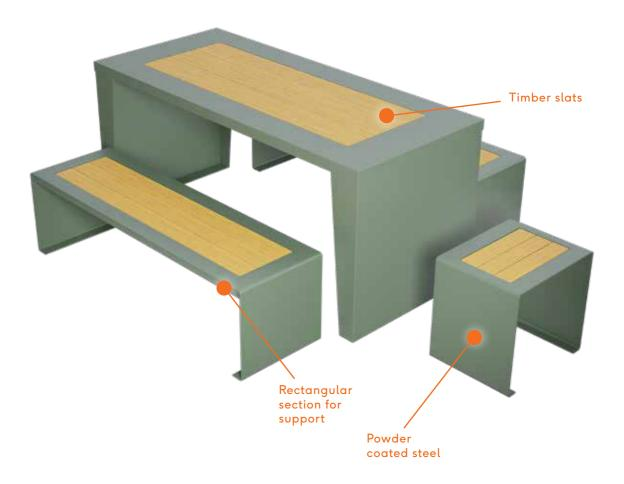


Merlino collection

Style meets simplicity.

An innovative collection of steel benches, stools and tables, featuring recessed timber boards.

Merlino provides an elegant timber look and feel to a sturdy steel framework.





FSC accredited timber

Powder coated finishes available

Ø

2

Fixes into Raaft® terrace system

Estro collection

Nature meets durability.

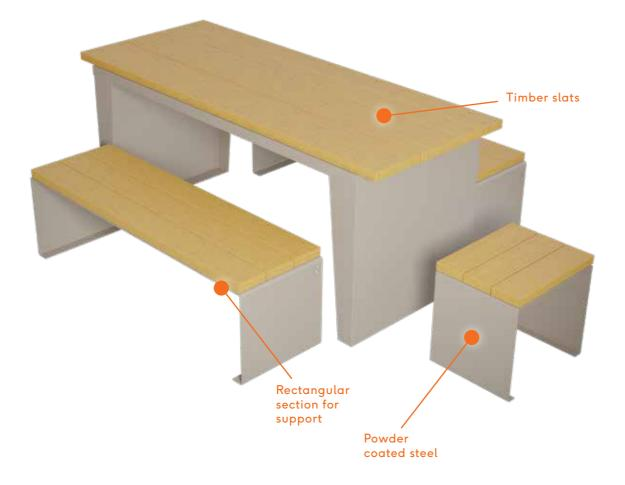
An inspirational suite of steel benches, stools and tables, featuring timber-slatted surfaces.

Estro offers a natural and hardwearing look.

Smart contemporary design

Fixes into Raaft® terrace system

FSC accredited timber



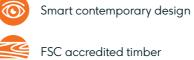
 \bigcirc

9

Alfresco

Beauty meets viability.

A unique curvilinear seating unit, featuring contoured timber-slatted surfaces. Alfresco offers beautiful and ergonomic comfort.



Fixes into Raaft® terrace system $\boldsymbol{\mathcal{O}}$

Seats six people

Qx6





Westminster Firestation, London.


Technical data

approprie

Development into desived shape



Preventa[®] Aluminium Joists



Rigid aluminium extruded joist rails for use as a support structure system to decking and paving. Raaft[®] joists are designed to be used on roof terraces, balconies and other external podium construction areas.



30mm height joist

PRODUCT INFORMATION

	DIMENSIONS		MAX SPAN *	WEIGHT/ LENGTH	MAX CANTILEVER	MAX LOADING **	MATERIAL	FINISH	SKU
Н	W	L							
30mm	60mm	2.4m	500mm	3.87kg	100mm	250kg	6063 T6 aluminium	Mill	301015
50mm	60mm	2.4m	900mm	4.2kg	200mm	295kg	6063 T6 aluminium	Powdercoated Black 9005	301010

* Between supports, see overleaf

** Point load based on Finite Element Analysis (FEA) with a x 1.5 factor of safety

30 JOIST WEIGHT LOADINGS

JOIST HEIGHT	CENTRES	JOIST LOAD (kN)	SAFE WORKING LOAD (kN)
	400	2.812	2
30 mm	600	1.054	0.8
	900	0.624	0.4
	400	5.362	4.5
50 mm	600	2.264	1.8
	900	1.77	1.2

MAXIMUM UNSUPPORTED SPANS



CUTTING AND PPE

Raaft[®] aluminium joists can be simply cut on site using an angle grinder or chop saw with the appropriate disc or blade. We recommend that PPE (Personal Protective Equipment) is used when cutting and installing joists:

- a) cut-resistant safety boots/shoes with toe protection
- b) protective eyewear
- c) strong gloves to protect the hands.
- d) if using loud cutting equipment then ear plugs or defenders should be worn.

FIRE RESISTANCE

Joists are manufactured from extruded aluminium alloy 6063A T6 which is a non-combustible material deemed to be Class A in accordance with the European Commission decision of 4 October 1996 (Document: 96/603/EC). Approved Document B (Building Regulations relating to Fire Safety) states under Regulation 7(2) that the requirements on external walls and roof tops of buildings does not include seals, gaskets and fixings.

Atria[®] 20mm Porcelain Tiles

Atria[®] 20mm thick Italian manufactured porcelain tiles available in a range of styles, sizes and colours.

SLIP RESISTANCE

TECHNICAL FEATURES	SPECIFICATION	VALUES REQUIRED	ATRIA [®] VALUES
Dynamic Slider	BCRA	Test Method Available	> 0.4
Static Slider	ASTM C1028	Test Method Available	
Inclined Platform	DIN 51130	Test Method Available	RII
Pendulum Test Value (PTV) - Dry Surface	BS EN 14231	36+	72
Pendulum Test Value (PTV) - Wet Surface	BS EN 14231	36+	65

REGULARITY CHARACTERISTICS

TECHNICAL FEATURES	SPECIFICATION	VALUES REQUIRED		ATRIA® VALUES	
Length and Width	ISO 10545-2	± 0.6 %	± 2 mm	≥ 3400 N	
Thickness	ISO 10545-2	± 5.0 %	± 0.5 mm	≥ 2720 N	
Squareness	ISO 10545-2	± 0.5 %	± 2 mm	≤ 1.8 mm	
Straightness of sides	ISO 10545-2	± 0.5 %	±1.5 mm	≤ 13 mm	
Surface Flatness	ISO 10545-2	± 0.5 %	± 2 mm	≤ 7.0 %	

THERMAL AND HYGROMETRIC CHARACTERISTICS

TECHNICAL FEATURES	SPECIFICATION	VALUES REQUIRED	ATRIA [®] VALUES
Coefficient of Linear Thermal Expansion	ISO 10545-8	Test Method Available	< 7 x 10-6 °C-1
Thermal Shock Resistance	ISO 10545-9	Test Method Available	Guaranteed
Frost Resistance	ISO 10545-12	Required	In Accordance

SURFACE CHARACTERISTICS

TECHNICAL FEATURES	SPECIFICATION	VALUES REQUIRED	ATRIA [®] VALUES
Resistance to Deep Abrasion	ISO 10545-6	≤ 175 mm3	≤ 155 mm3

CHEMICAL CHARACTERISTICS

TECHNICAL FEATURES	SPECIFICATION	VALUES REQUIRED	ATRIA [®] VALUES
Chemical Resistance	ISO 10545-13	Test Method Available	Guaranteed
Stain Resistance	ISO 10545-14	Test Method Available	Guaranteed

STRUCTURAL CHARACTERISTICS

TECHNICAL FEATURES	SPECIFICATION	VALUES REQUIRED	ATRIA [®] VALUES
Water Alexantian	ISO 10545-3	± 0.5 %	± 0.1 %
Water Absorption -	ASTM C373		In Accordance
Breaking Strength	ISO 10545-4	≥ 1300 N	≥ 10,000 N
Modulus of Rupture	ISO 10545-4	≥ 35 mm²	≥ 45 N/mm²
Breaking Load Class	EN 1990	.0.5.9/	U 11
	EN 1339	± 0.5 % -	TII

Atria® 20mm Porcelain Tiles

WORKING SIZE AND WEIGHT

TILE SIZE	ACTUAL RECTIFIED SIZE	M ² /TILE	KG/TILE
300 x 1200	297 x 1195	0.3600	=16.88
600 x 600	596 x 596	0.3600	=16.88
600 x 1200	596 x 1195	0.7200	=33.77

HOW RAAFT® OVERCOME WIND UPLIFT WITH ATRIA® PORCELAIN TILES

To overcome wind uplift challenges on roof terraces, Raaft[®] has developed Atria[®] + wind uplift resistance tiles. Products that claim to be resistant to wind uplift must meet BS EN 1991-1-4: 2005 + + A1:2010 Eurocode 1 regulations, so we put our tiles and clips to the test. Following the principles of BS 14437:2004, the tests were conducted by independent testers BRE Group on both types of clip, fixing 600 x 600 mm, 20 mm thick Atria[®] + Porcelain Tiles, with two clips per tile attaching them to the Raaft[®] Aluminium Joists. Tests were also carried out on the Pedestal Joist Connectors.

Testing applied an uplift pressure of 4536N/m2 and as the products were tested to destruction, no partial safety factors were used. The results were as follows:

- Using stainless steel clips, the characteristic wind uplift resistance per clip was 738.1N
- Using nylon clips, the characteristic wind uplift resistance per clip was 51.6N
- By also fixing the tile with Formoa 017FE hybrid polymer adhesive the indicative wind uplift resistance per clip was 2943N
- The pedestal joist connector returned a wind uplift resistance of 71.0N

The clip and groove wind uplift resistance system is also featured on our Terrafina Composite Wood-polymer Decking and Farrino® Porcelain Decking. To view the full BRE Report, please visit www.raaft.co/storage/uploads/documents/wind-uplift-test-bre-report_kwbgo.pdf



PACKAGING AND WEIGHTS

SIZE THICKNESS	THICKNESS	BOX SPECIFICATIONS			PALLET SPECIFICATIONS		
	PIECES/BOX	SQM/BOX	KG/BOX	BOX/PALLET	SQM/PALLET	KG/PALLET	
300 x 1200	20 mm	2	0.720	26.38	36	16.88	1519.56
600 x 600	20 mm	2	0.563	50.65	30	45.36	5673.02
600 x 1200	20 mm	1	0.540	33.77	15	28.80	1013.04

STORAGE & HANDLING

The product is securely packed into cardboard boxes to ensure no movement of the product in transit. Depending on the size/weight of the consignment this may be palletised. Whilst there are no specific weight restrictions on what is or is not safe to lift in manual handling, an assessment of the health and safety risks should be undertaken and measures taken to reduce the risk of injury so far as reasonably practicable.

The following guidelines may be useful:

- a) Each person should be fully trained in manual handling techniques.
- b) The use of handling aids such as a trolley, folk-lift, pallet truck or conveyor should be used if moving large volumes of cartons.
- c) Break up large consignments into more manageable loads.
- d) Ensure that the product is stored at a reasonable height, so avoiding the lifting of cartons from floor level or above shoulder height.
- e) Reduce carrying distances of cartons.

Farrino® Porcelain Decking

Farrino[®] 20mm thick Italian manufactured porcelain tiles are available in a range of styles, sizes and colours.

SLIP RESISTANCE

TECHNICAL FEATURES	SPECIFICATION	VALUES REQUIRED	FARRINO [®] VALUES
Dynamic Slider	BCRA	Test Method Available	>0.4
Static Slider	ASTM C1028	Test Method Available	
Inclined Platform	DIN 51130	Test Method Available	RII
Pendulum Test Value (PTV) - Dry Surface	BS EN 14231	36+	72
Pendulum Test Value (PTV) - Wet Surface	BS EN 14231	36+	65

REGULARITY CHARACTERISTICS

TECHNICAL FEATURES	SPECIFICATION	VALUES F	REQUIRED	FARRINO [®] VALUES
Length and Width	ISO 10545-2	± 0.6 %	± 2 mm	≥ 3400 N
Thickness	ISO 10545-2	± 5.0 %	± 0.5 mm	≥ 2720 N
Squareness	ISO 10545-2	± 0.5 %	±2 mm	≤ 1.8 mm
Straightness of sides	ISO 10545-2	± 0.5 %	±1.5 mm	≤ 13 mm
Surface Flatness	ISO 10545-2	± 0.5 %	±2 mm	≤ 7.0 %

THERMAL AND HYGROMETRIC CHARACTERISTICS

TECHNICAL FEATURES	SPECIFICATION	VALUES REQUIRED	FARRINO [®] VALUES
Coefficient of Linear Thermal Expansion	ISO 10545-8	Test Method Available	< 7 x 10-6 °C-1
Thermal Shock Resistance	ISO 10545-9	Test Method Available	Guaranteed
Frost Resistance	ISO 10545-12	Required	In Accordance

SURFACE CHARACTERISTICS

TECHNICAL FEATURES	SPECIFICATION	VALUES REQUIRED	FARRINO [®] VALUES
Resistance to Deep Abrasion	ISO 10545-6	≤ 175 mm3	≤ 155 mm3

CHEMICAL CHARACTERISTICS

TECHNICAL FEATURES	SPECIFICATION	VALUES REQUIRED	FARRINO [®] VALUES
Chemical Resistance	ISO 10545-13	Test Method Available	Guaranteed
Stain Resistance	ISO 10545-14	Test Method Available	Guaranteed

STRUCTURAL CHARACTERISTICS

TECHNICAL FEATURES	SPECIFICATION	VALUES REQUIRED	FARRINO [®] VALUES	
Water Alexantian	ISO 10545-3	± 0.5 %	± 0.1 %	
Water Absorption	ASTM C373	ASTM C373		
Breaking Strength	ISO 10545-4	≥ 1300 N	≥ 10,000 N	
Modulus of Rupture	ISO 10545-4	≥ 35 mm²	≥ 45 N/mm²	
Breaking Load Class	EN1320		UII	
	EN 1339	± 0.5 %	ТШ	

Terrafina Composite Decking

Solid composite decking boards manufactured from a WPC compound containing in excess of 50% wood fibre. High-quality stabilizers and pigments give the product both excellent durability and longevity. Available in a range of board lengths and two finishes.

WORKS AS PART OF THE RAAFT® TERRACE SYSTEM

This durable system almost eliminates the need for screw fixing, making installation fast and simple.

FIRE RESISTANT

Boards in all colours achieve: EN 13501-1 Class Bfl EN 13501-5 Class Broof Manufactured with PEFC certified wood fibres.

Simple and time-saving assembly - over 50% faster to install than hardwood decking

Advantages:

- Easy to assemble
- Invisible joining system
- As easy to work with as wood
- 100% recyclable material



PRODUCT INFORMATION

	PL AIN YACHT	DECK
Board length	4m, 4.5m, 5m, 5.5m and 6m	4m, 5m, and 6m
Width	146mm	
Height	21mm	
Weight	3.9kg/m	
Material	Wood plastic composite PVC-WF56	

FIRE RATING

RANGE	COLOUR	DIN EN 13501 - 1	DIN EN 13501-5	
Terrafina Excel	Grey Brown	Bfl (s1 d0)	Broof (t1)	
Terrafina Excel	Pebble Grey	Bfl (s1 d0)	Broof (t1)	
Terrafina Excel	Red Brown	Bfl (s1 d0)	Broof (t1)	
Terrafina Excel	Coffee Brown	Bfl (s1 d0)	Broof (tl)	
Terrafina Excel	Sand	Bfl (s1 d0)	Broof (t1)	
Terrafina Excel	Graphite	Bfl (s1 d0)	Broof (t1)	

TECHNICAL CHARACTERISTICS

DESCRIPTION	STANDARDS	MEASURED VALUE	LIMIT
Breaking load of a deck board at 20°C*	EN 310	≥ 3900 N	≥ 3400 N
Breaking load of a deck board (averaging)	EN 310	≥ 3700 N	≥ 2720 N
Deflection with load of 500N at 20°C*	EN 310	≤1.7 mm	≤1.8 mm
Creep characteristics: Deformation with 85kg for 7 days at 50°C	EN ISO 899-3	≤ 3 mm	≤ 13 mm
Water storage: Absorption of water – 5 hours at 100°C	EN 317	≤ 5.2 %	≤ 7.0 %
Water storage: Length expansion – 5 hours at 100°C	EN 317	≤ 0.2 %	≤ 0.3 %
Water storage: Width expansion – 5 hours at 100°C	EN 317	≤ 0.2 %	≤ 0.7 %
Water storage: Thickness expansion – 5 hours at 100°C	EN 317	≤ 2.2 %	≤ 4.0 %
	EN 13839	0.67 = R12	≥ 0.43
Slip resistance in wet and dry	DIN 51097	28° = C	≥C
	ISO 11359-2	20.6 x 10-6/k	-
Coefficient of thermal expansion lengthwise	I = 4m, dT = 40K	3.3 mm	-
Design life	15 years (minimum)		

*480mm inside distance between supports unsupported.

Terrafina Composite Decking

VOLATILE ORGANIC MATERIALS

	STANDARDS	MEASURED VALUE
Formaldehyde	RAL-UZ 38	0.015 ppm
Organic compounds: Boiling point 50-250°C	RAL-UZ 38	3 μg/m³
Organic compounds: Boiling point >250°C	RAL-UZ 38	2 μg/m³
Organic compounds: CMR substances	RAL-UZ 38	<1 µg/m³

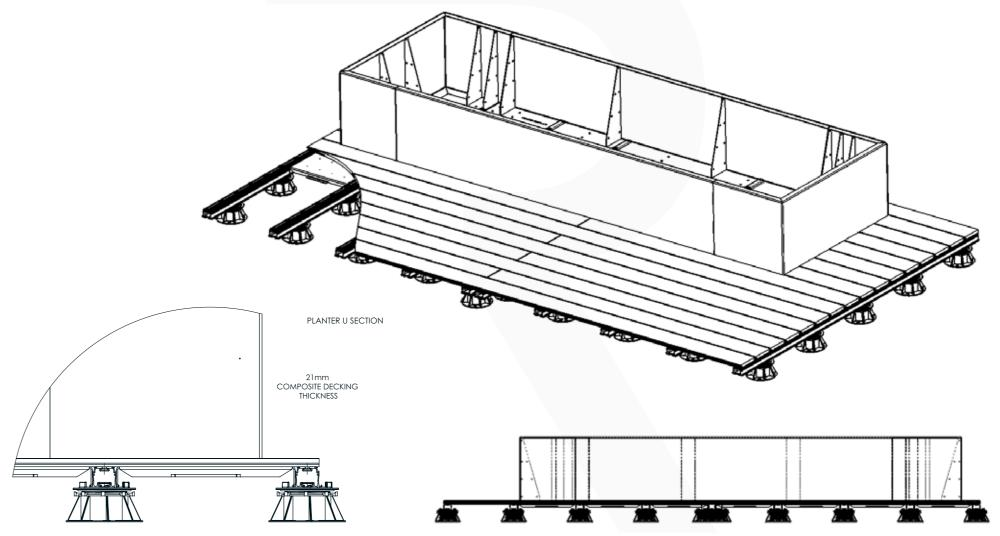
OTHER PROPERTIES

	STANDARDS	MEASURED VALUE
Raw material density	EN 323	ca./approx.1350 kg/m³
Shape performance to heat (HDT, 1.8 N/nm2)	EN ISO 75	78 °C
Guaranteed short time load capacity	Point load	300 kg
	Area load 1	000 kg/m²
Durability class: Laboratory	EN 113 + EN 350-01	1 = very durable
Durability class: Outdoor test - 3 years	EN 252 + EN 350-01	60/5
Durability class: Outdoor test - 5 years	EN 252 + EN 350-01	

COLOUR RANGE

FINISH	GREY BROWN	PEBBLE GREY	RED BROWN	COFFEE BROWN	GRAPHITE	SAND
Plain	\checkmark	\checkmark	\checkmark	\checkmark	\checkmark	\checkmark
Yacht Deck	\checkmark	\checkmark	\checkmark	-	-	-

Terrace Drawing of Terrafina Installed with Plastic Pedestals




500mm MAX JOINT SPACING

Inspiration

See how our terrace systems enhance outdoor spaces.





The Hub, Victoria

Located just a two-minute walk from London Victoria Station, HUB Victoria is a 107,000 sq. ft. self-contained, mixed-use residential, office and retail development of three distinct buildings, to be completed in 2023.

Planters and benches in the atrium, on ground-floor access ramps and on roof terraces will create green spaces that provide areas for relaxation and encourage biodiversity and wildlife corridors in the city.

It was decided that the planters should be constructed out of Corten weathering steel from Raaft®'s Planterline range to reference design accents in the main structure. The benches were constructed in complementary natural wood.

Location

Landscape Architect

123-151, Victoria, London, SW1W 9SH

BBUK Studio

Architect


Morrow + Lorraine

Main Contractor

McLaren Construction Group

Product Installer

Rochford Construction Ltd






Tailors Corner

The greatest challenge we faced on this project was the extremely short time frame, as all heavy lifting to the roof area had to be completed before a crane was removed from the site.

The client also originally specified powder-coated planters then changed to Corten finish. Our operations team proved their agility by ensuring all components were manufactured and shipped to site on schedule.

Location	Client
Leeds, LS1 4JF	Boultbee Brooks Real Estate
Architect	Landscape Architect
GPAD London	John Davies Landscape Architectu
Main Contractor	Product Installer
Simpson (York) Ltd	Palmer Landscapes



Plimsoll Building

The thirteen-storey Plimsoll Building offers a truly world-class residential experience through a collection of two and three-bedroom apartments with breathtaking views and beautifully crafted interiors that combine the finest materials and sleek, contemporary appliances.

Residents enjoy a dedicated 24-hour concierge, private dining space and lounge, a well-equipped fitness suite and a beautiful courtyard garden, landscaped with architectural trees, shrubs and aromatic herbs.

The Plimsoll Building also houses a new Academy Primary and Nursery School and the Frank Barnes School for Deaf Children.

The Plimsoll Building was originally completed in 2013, but a full refurbishment to bring it up to current fire regulations required a refresh of its balconies and roof terraces. Raaft[®] was able to ensure the terraces were designed to achieve the architect's vision and built to both comply fully with regulations and create a long-lasting and relaxing rooftop environment.

Location

Plimsoll Building, King's Cross, London, N1C 4BQ Client & Main Contractor &Build Limited

Architec

Pascall + Watson

Product Installer

The Garden Builders





127 Kensington High Street

This prime location was previously occupied by a grim 1970s department store, but the basic structure was in good condition. A new façade, street frontage and amenity spaces that included roof terraces on three levels transformed the property into 95,000 square feet of high-quality office and retail space.

Raaft[®] was commissioned to provide planters and benches for the three terrace levels that would add dimension to the terraces and create pleasant environments for relaxation and socialising.

One key challenge of this project was due to the proximity of the terraces to the new façade. To guarantee the planters and benches would integrate perfectly with the façade panels, highly complex design specifications had to be adhered to throughout the manufacturing process.

Location

Main Contractor

127 Kensington High Street, London, W8 5SF


ISG

Architect

Pilbrow & Partners

Product Installer Elite Landscapes





Drapers Yard, Leeds

The Drapers Yard redevelopment project involved converting a vacant building in Leeds's historic industrial quarter into a medical facility, creating a 100-bed clinic, pharmacy and almost 300 highly-skilled scientific and healthcare jobs in the city.

The dramatic transformation of the building included a new façade, a rooftop terrace amenity space, a green sedum roof and new landscaping and planting on Marshall Street and Sweet Street.

Location

Drapers Yard, Leeds, LS11 9DL

Main Contractor

Overbury plc

Landscape Architect

Oobe Landscape Architects

Product Installer

Palmer Landscapes Ltd





Westminster Fire Station

Westminster Fire Station, designed in the Free English Baroque style, was built in 1906 on the same site as an earlier station. Granted Grade II listed status in 1987, the station remained operational until 2014 when it fell victim to fire station cuts across the capital.

Four years later, plans were drawn up to convert the iconic building into a ground-floor restaurant and 6 luxury apartments above, with a single-storey basement excavated underneath the entire site. A new, secondary building on the site would contain a further 11 apartments.

An inner courtyard was to be landscaped with natural stone paving to complement the tones of the original brickwork and sculpted CorTen steel planters to soften the harsh geometry of the building. Timber benches were to be integrated into the planters and surround a raised pool and fountain walled by matching CorTen steel, to provide areas for relaxation and socialising.

Location

Old Westminster Fire Station, 4 Greycoat Place, London SW1P 1SB

Architect

Openstudio Architects

Landscape Architect

James Lee Design

Main Contractor 1 Knight Build

Main Contractor 2 Paragon

Product Installer Greenside Landscapes



CPDs and Design Consultations

We prioritize your professional development, valuing it as much as the successful specification and installation of our products. Our engaging presentations, lasting approximately 45 minutes with an additional 15 minutes for questions, can be hosted either at your work location through a lunch and learn or virtually via Microsoft Teams.

In addition to our commitment to your professional growth, we recognize the value of roof terraces in urban developments. Our presentations delve into the common challenges faced in roof terraces and offer practical solutions to overcome them.

We take pride in presenting a diverse array of seminars, each contributing to your Continuing Professional Development (CPD). Upon completion, participants receive certificates, each carrying one CPD point, conveniently dispatched via email to the provided participant list. Our seminars cover a wide spectrum of essential topics, encompassing:

• Recent Fire Safety Regulations Post-Grenfell: Scrutinizing changes outlined in the Hackitt report and Building Control Document B, particularly relevant in the aftermath of the Grenfell tragedy.



- Fire Safety Classifications of Materials: Empowering your team to confidently specify materials in accordance with current legislation.
- Product Knowledge: Raaft's Class A Fire-Rated Modular Terrace System: A detailed exploration of our innovative terrace system, enhancing your understanding and application.
- Applying Fire Regulations to Your Projects: A comprehensive guide on seamlessly integrating fire regulations into your projects.
- Inspiration for Your Next Project: Exploring noteworthy case studies to inspire and guide your upcoming endeavors.
- The Value of a Roof Terrace in Urban Developments: Understanding the significance of roof terraces in the context of urban development.
- Common Challenges of Roof Terraces and Solutions: Identifying challenges and providing practical solutions to overcome them.
- Gain Product Knowledge: Raaft Terrace System: An intuitive modular terrace system that can be easily constructed in a simple three-step process.
- Revolutionary Terrace System: A singular solution to build your entire terrace effortlessly.
- Inspiration for Your Next Project: Learning how to use different surfaces within the Terrace System to enhance your project aesthetics.

Embark on this educational journey with us to elevate your professional expertise and contribute to the creation of extraordinary outdoor spaces.



Contact us today to book a CPD t. +44 20 3146 78791 - e. CPD@raaft.co - or visit raaft.co/book-cpd



enquiries@raaft.co

raaft.co

Made with recyclable paper.

Respect the environment, please recycle.



